

# Russia-Ukraine Update

### Verified Voter Omnibus Survey

N = 1,001 Voters in the Likely Electorate (LV), Nationwide Field Dates: April 18-20, 2022

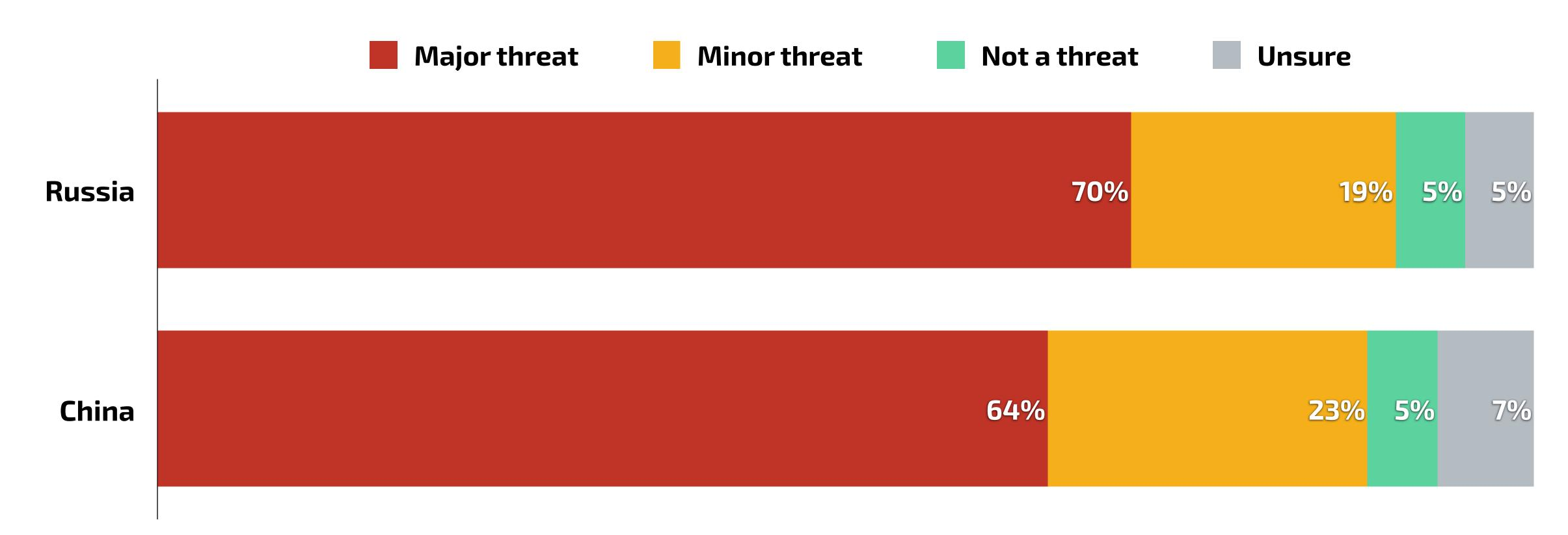


# Background





#### Q. Would you say you view...as a major threat, a minor threat, or not a threat to the United States?

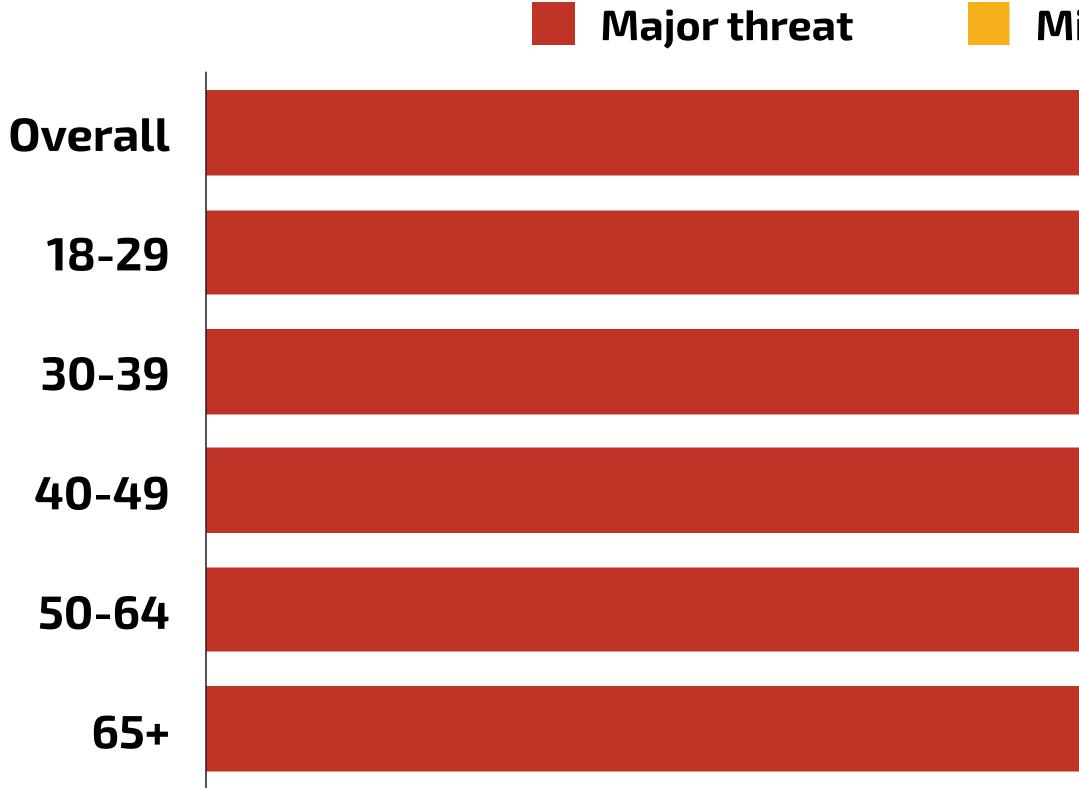






# **Older Voters Much Likelier To View Russia As Major Threat**

#### Q. Would you say you view Russia as a major threat, a minor threat, or not a threat to the United **States?**





linor threat		Not a threat		Unsure			
		70%		19	%	5%	59
50%			<b>29%</b>	10	%		119
	<b>59%</b>		21%	<b>9</b>	%		119
54%				33%		6%	79
		74	4%	15	%	6%	<mark>6 5</mark> 9
				85%			13%











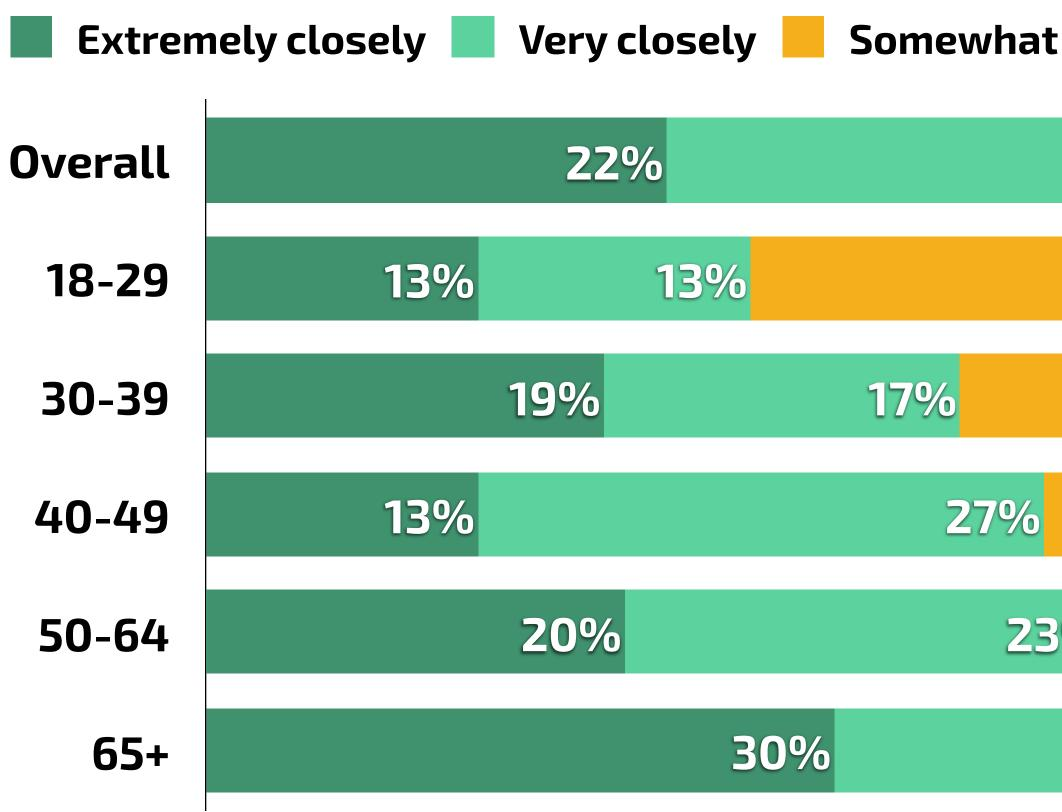






# **Majority Of Electorate Following Invasion Of Ukraine Closely**

### Q. How closely have you been following news about the Russian invasion of Ukraine?





t closely	Not very closely	Not closely at	all Unsur	'€
26%		35%	12% 49	2/
	<b>44%</b>	17	<b>8% 5</b>	9/
		40%	16% 5%	3
		39%	16% 59	2/
3%		38%	14% 49	2/
	36%		<b>26%</b> 79	2/





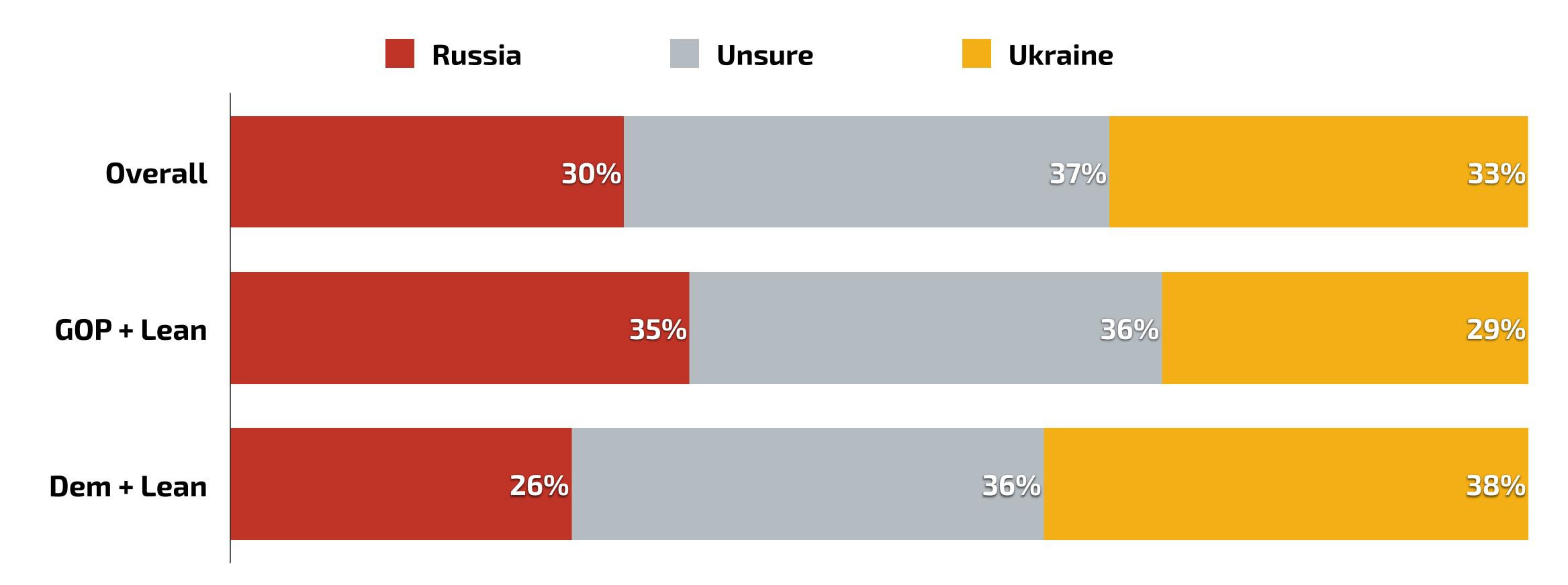






# **Plurality Unsure Which Side Is Winning, But Lean Ukraine**

#### Q. If you had to pick one, who do you think is winning the war in Ukraine right now?

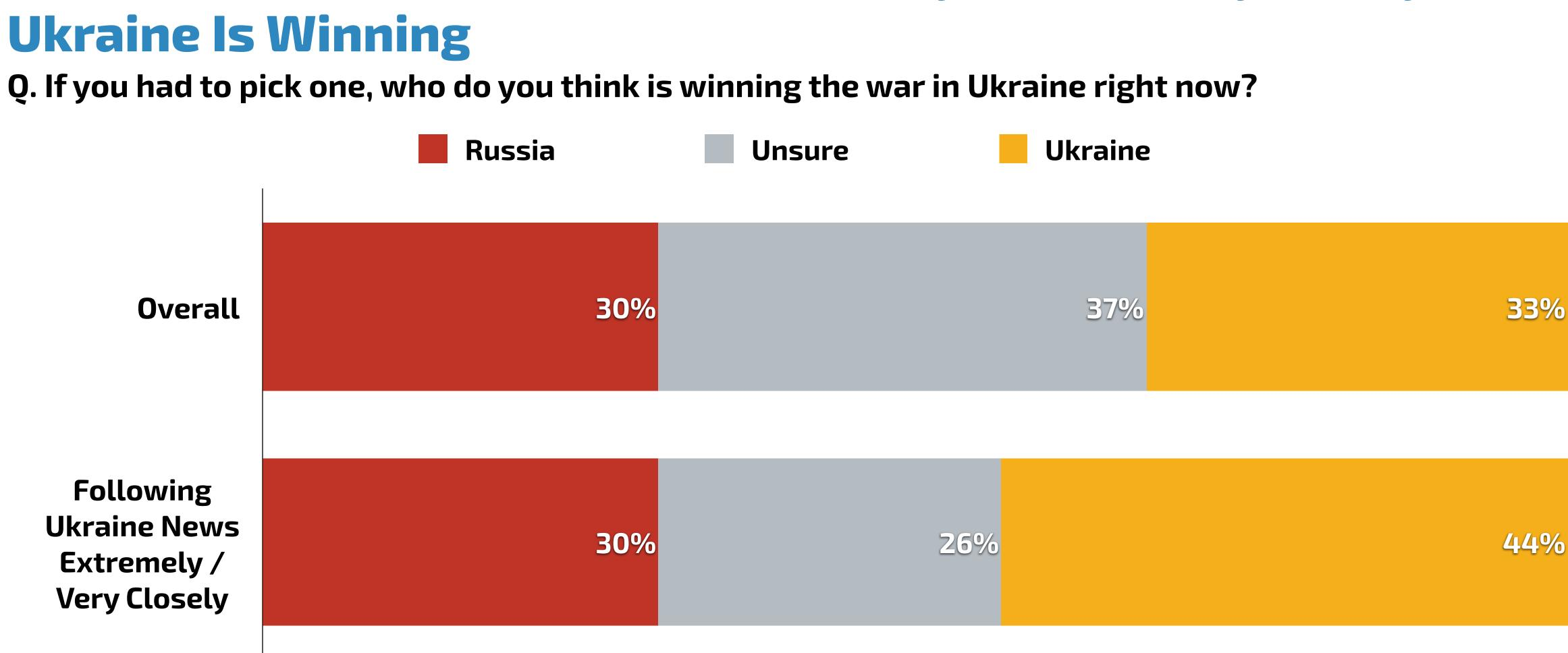








## Those Following Ukraine News Closely More Likely To Say **Ukraine Is Winning**





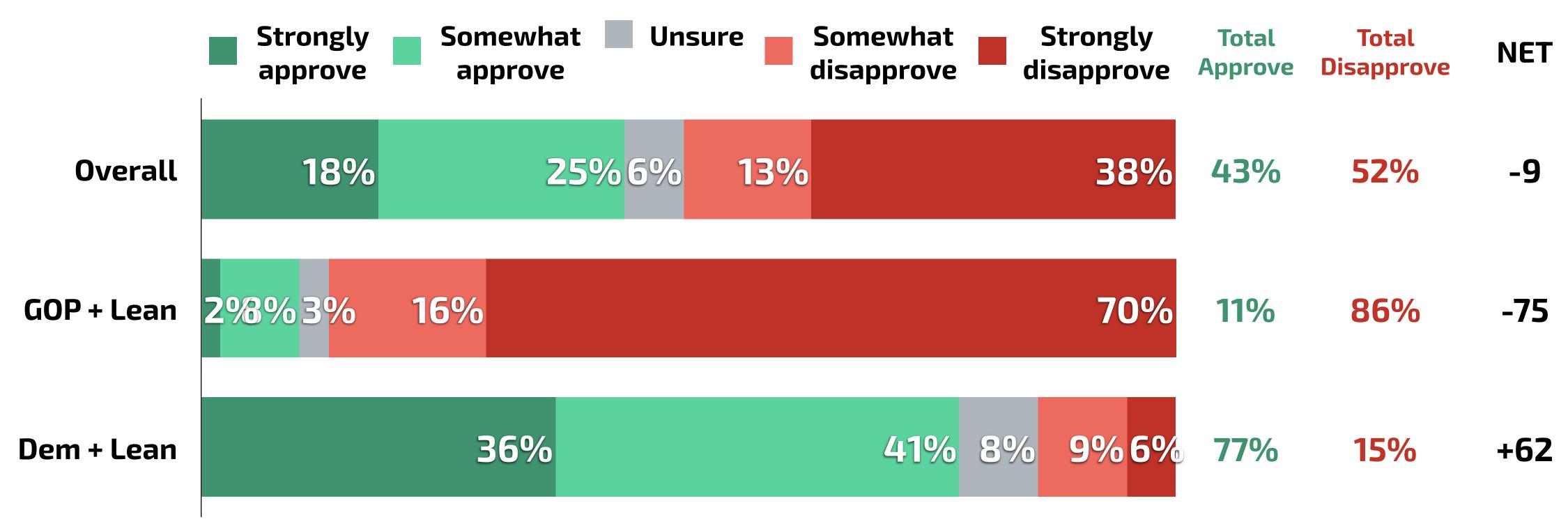


# Handling The Russia-Ukraine Conflict



# **Biden Foreign Policy Approval 9 Points Underwater**

### Q. Do you approve or disapprove of the way Joe Biden is handling foreign policy?

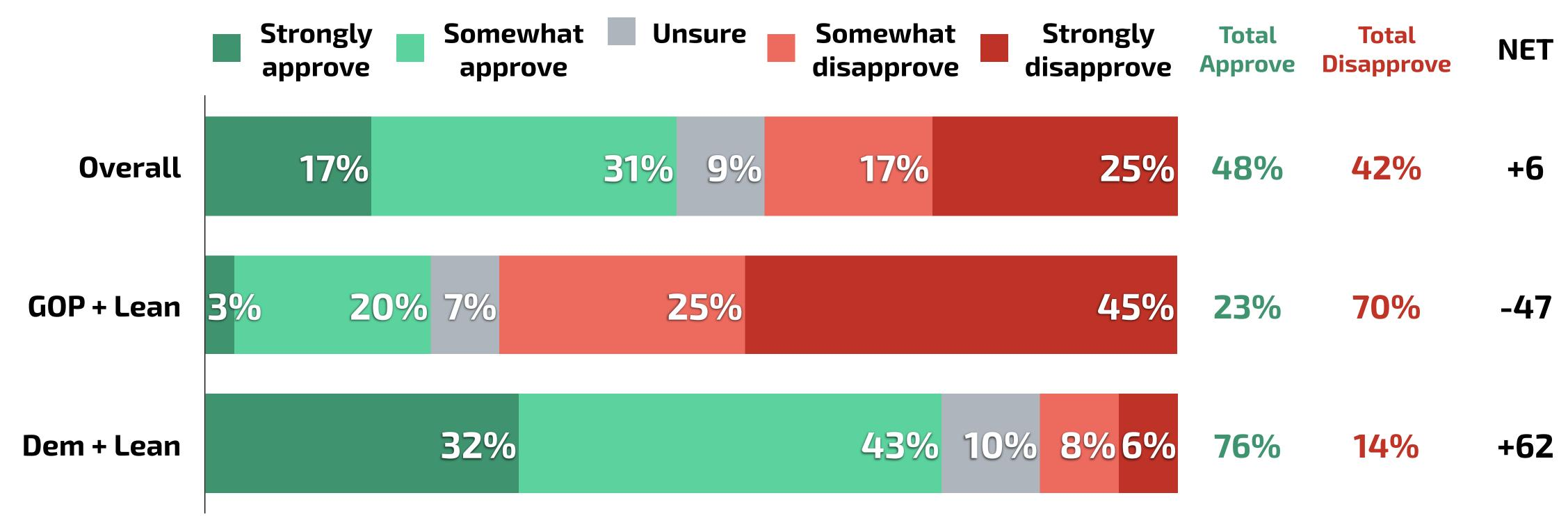






# **Biden Above Water In Handling of Russia-Ukraine Situation**

#### Q. Do you approve or disapprove of the way Joe Biden is handling the situation involving Russia and **Ukraine?**

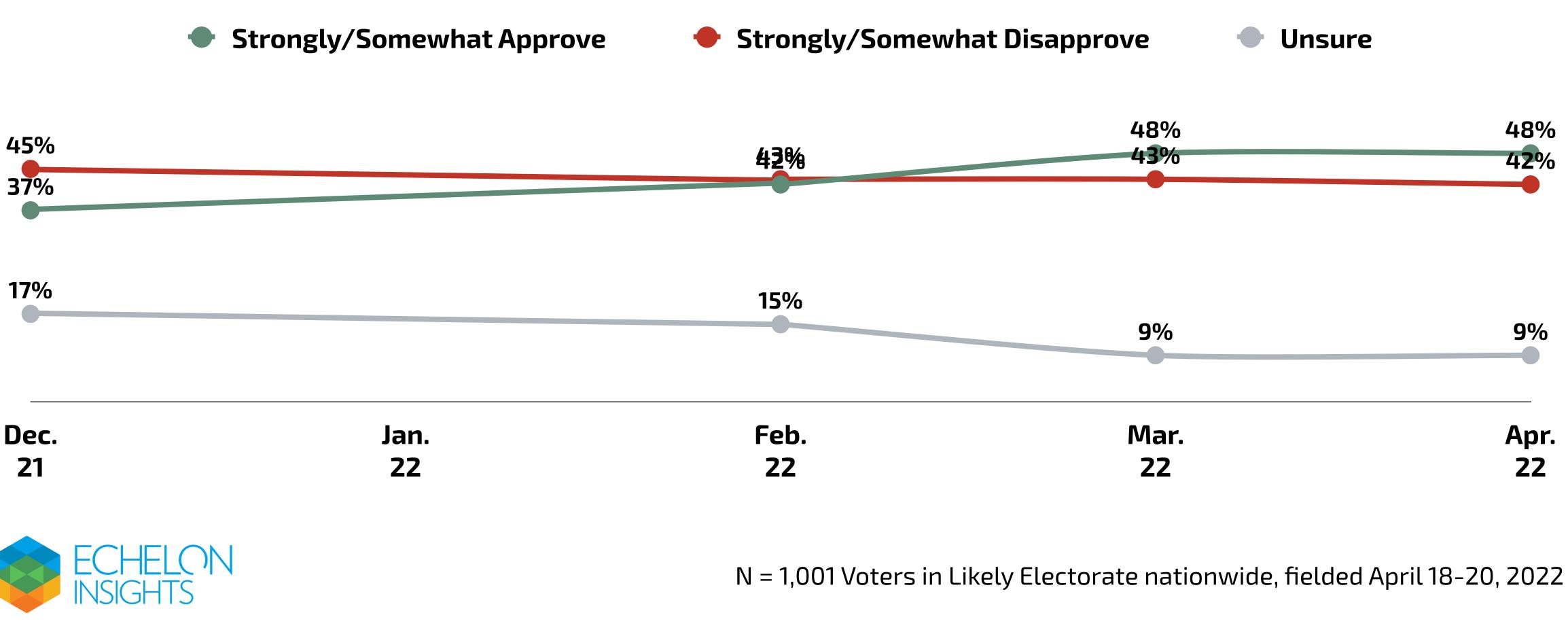




# **Biden's Russia-Ukraine Approval Holds Steady In April**

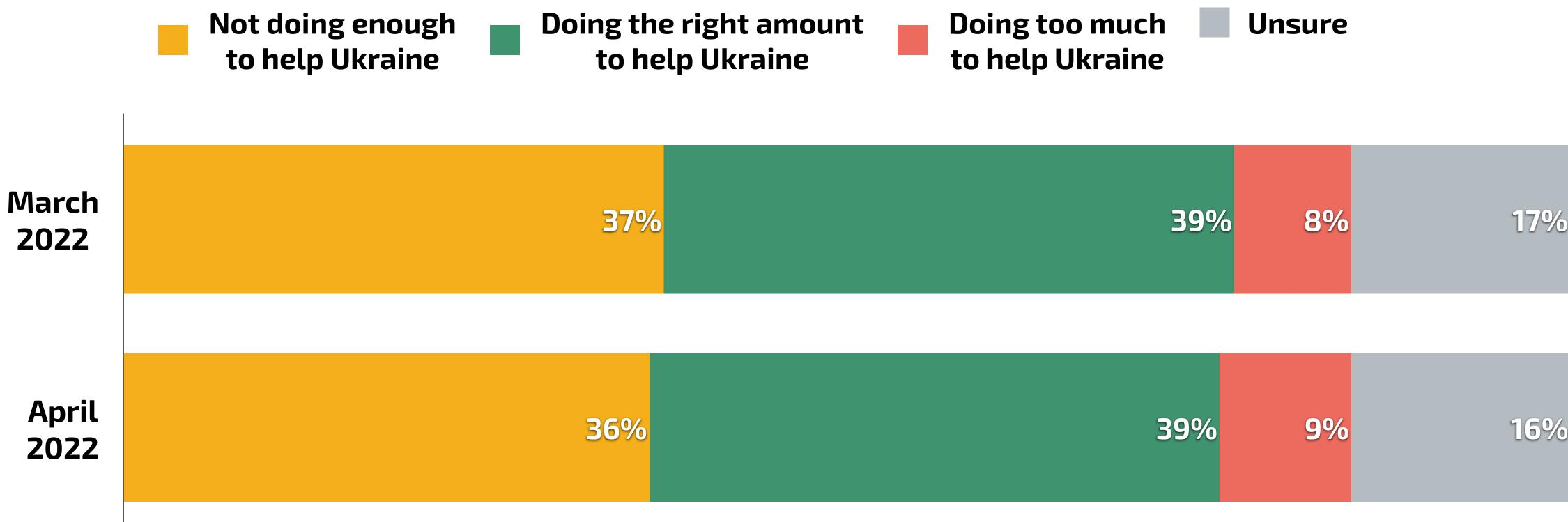
#### Q. Do you approve or disapprove of the way Joe Biden is handling the situation involving Russia and **Ukraine**?







#### Q. In dealing with the situation involving Russia and Ukraine, do you feel that Joe Biden is...?





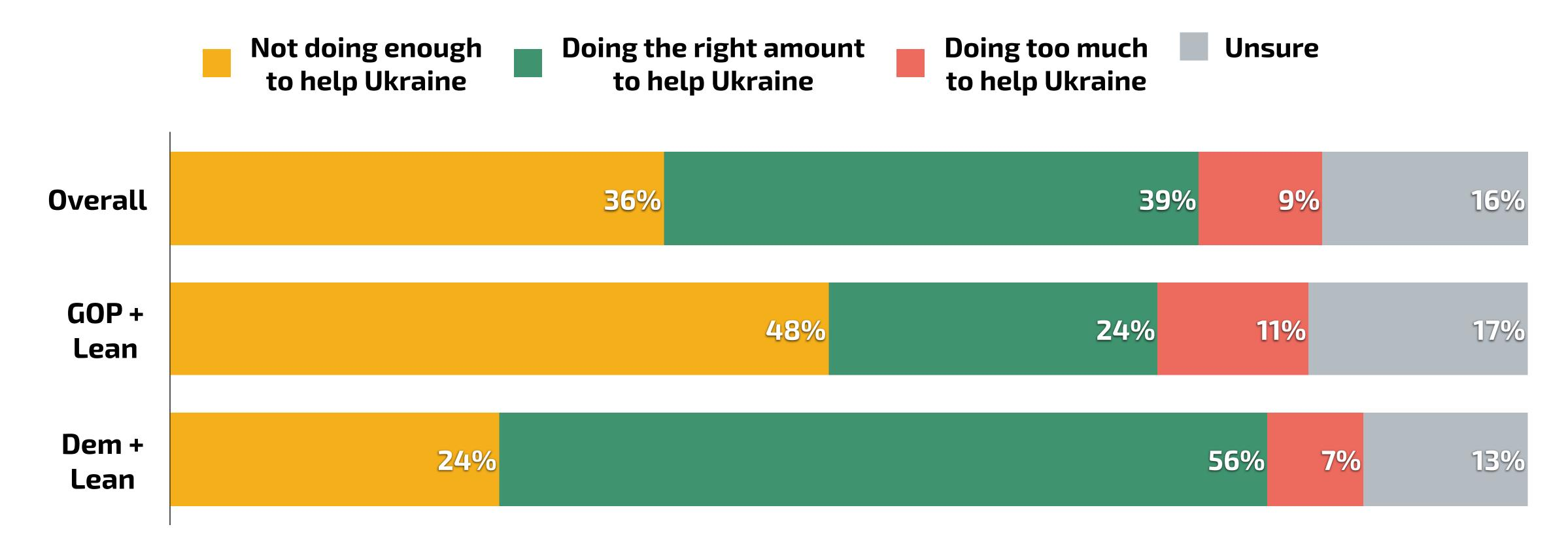






# **Plurality Of GOP Say Biden Not Doing Enough To Help Ukraine**

### Q. In dealing with the situation involving Russia and Ukraine, do you feel that Joe Biden is...?





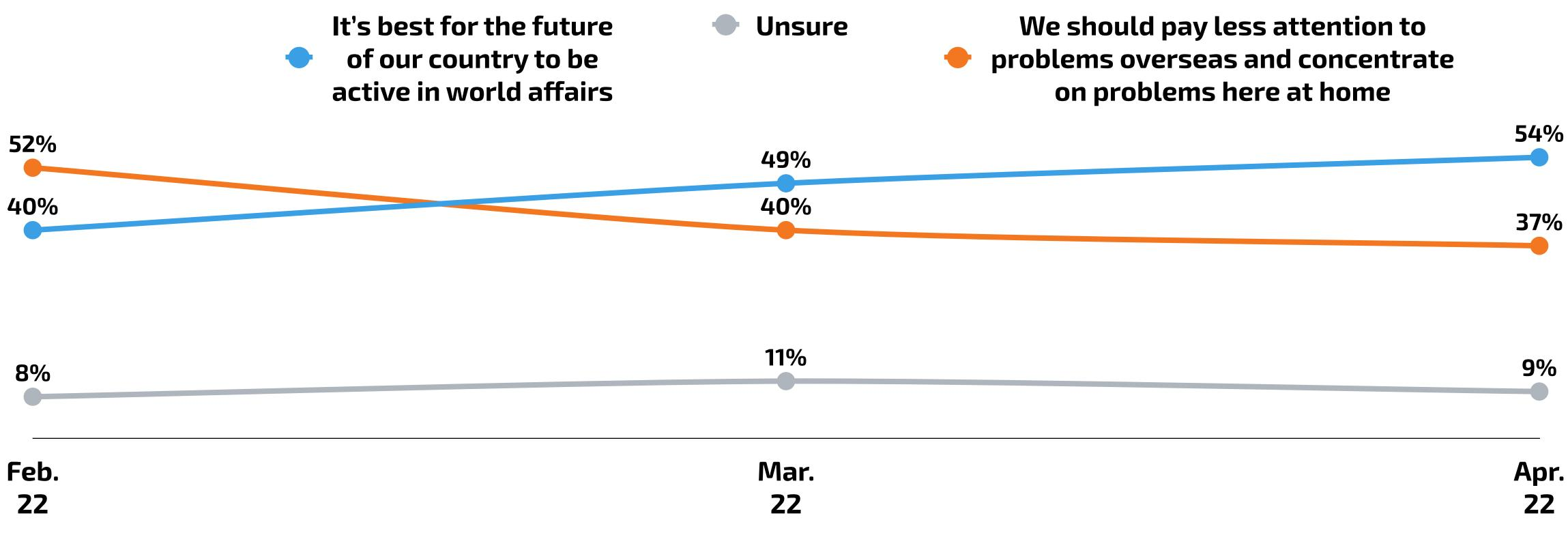


# **US Role And Interests**



## View That US Should Be More Active In World Affairs Continues **To Increase**

Q. Which of the following comes closest to your view, even if neither is exactly right?

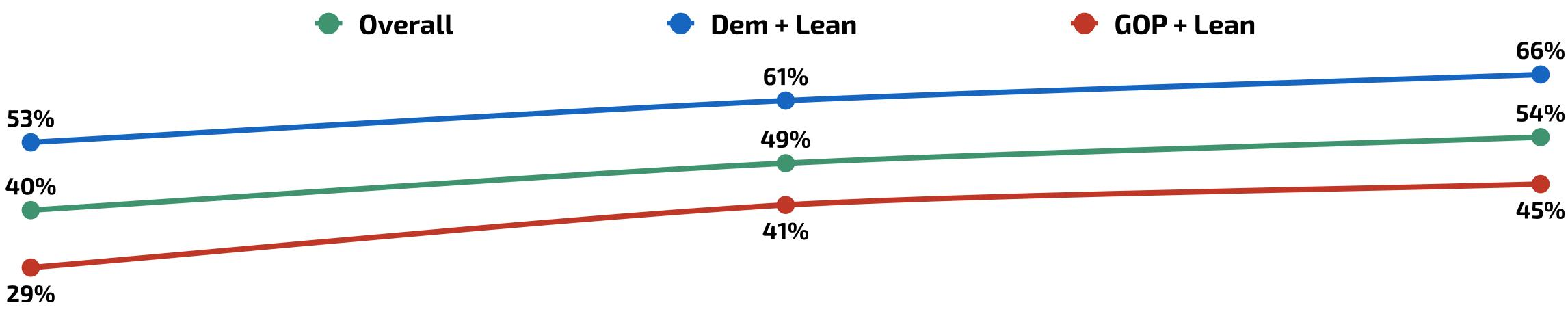






## Support For Active U.S. Involvement In World Affairs Increases Across Party Lines

#### Q. Which of the following comes closest to your view, even if neither is exactly right? [% Answering Best To Be Active In World Affairs]



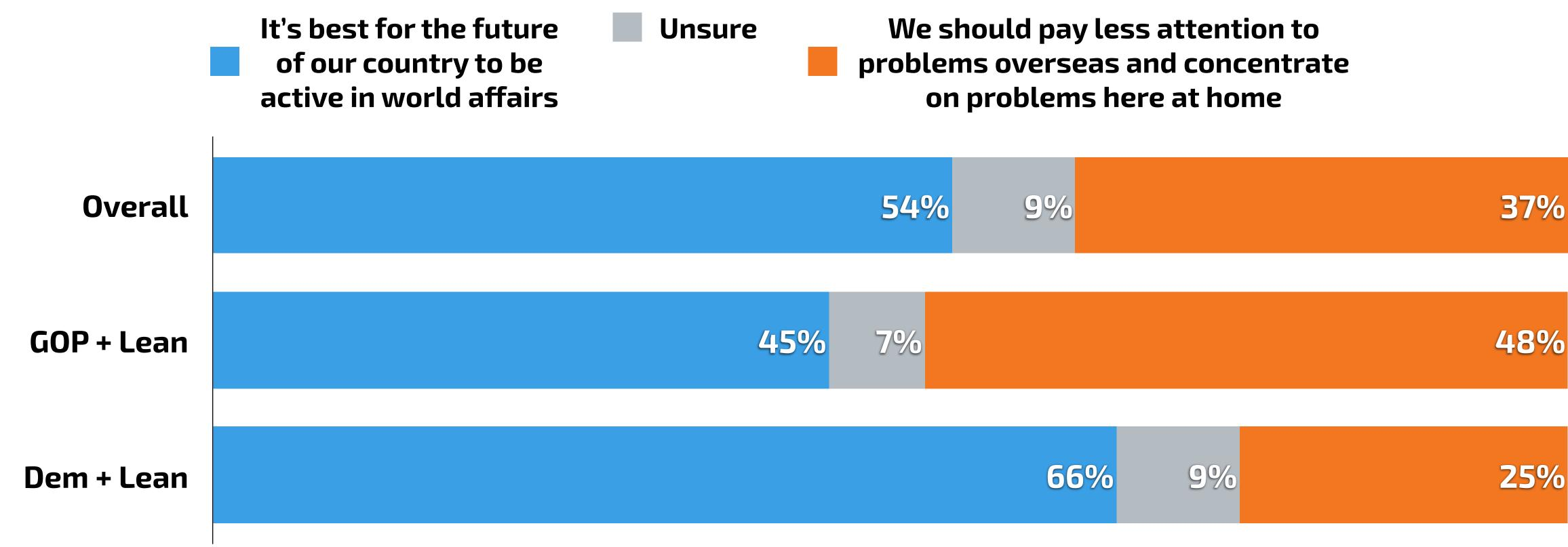
#### Feb. 22



Mar.	Apr.
22	22

### **2 In 3 Dems Say U.S. Should Pay More Attention Overseas; GOP Split**

#### Q. Which of the following comes closest to your view, even if neither is exactly right?



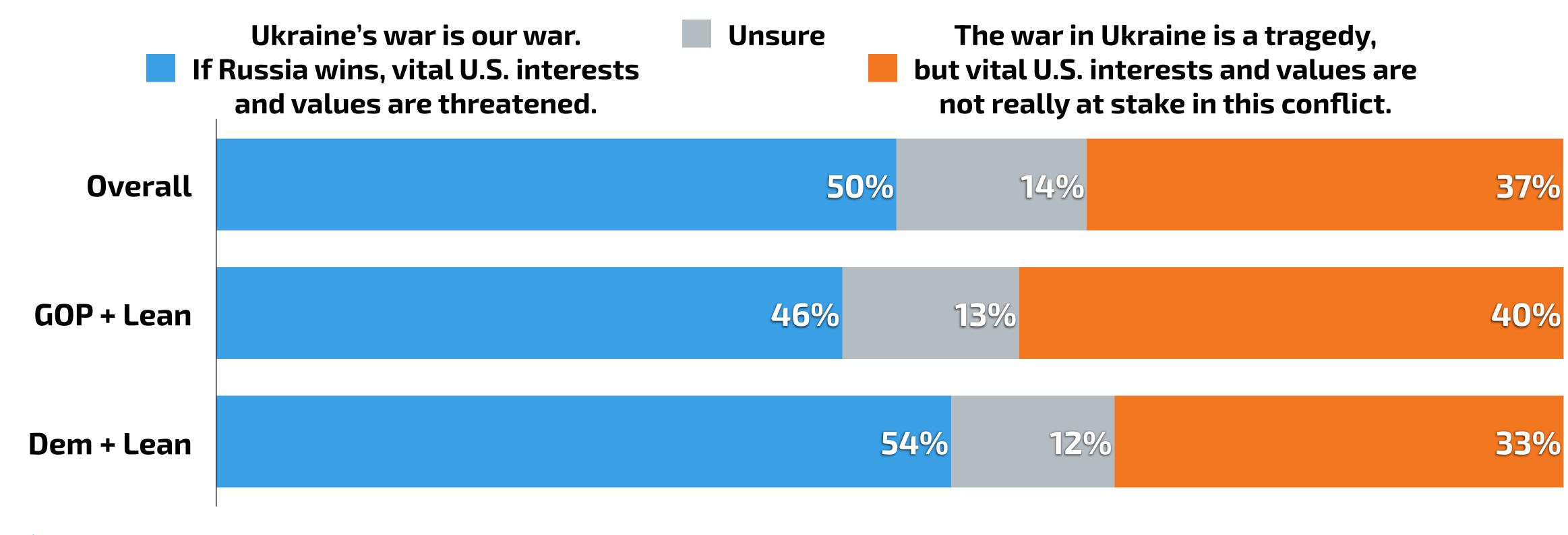






## **Plurality Believe Vital Interests Are At Stake In Ukraine War**

Q. Joe Biden has stated that the U.S. will not get involved militarily in Ukraine, a position shared by most other U.S. political leaders. Even if the U.S. does not get involved militarily, which of the following comes closest to your view, even if neither is exactly right?

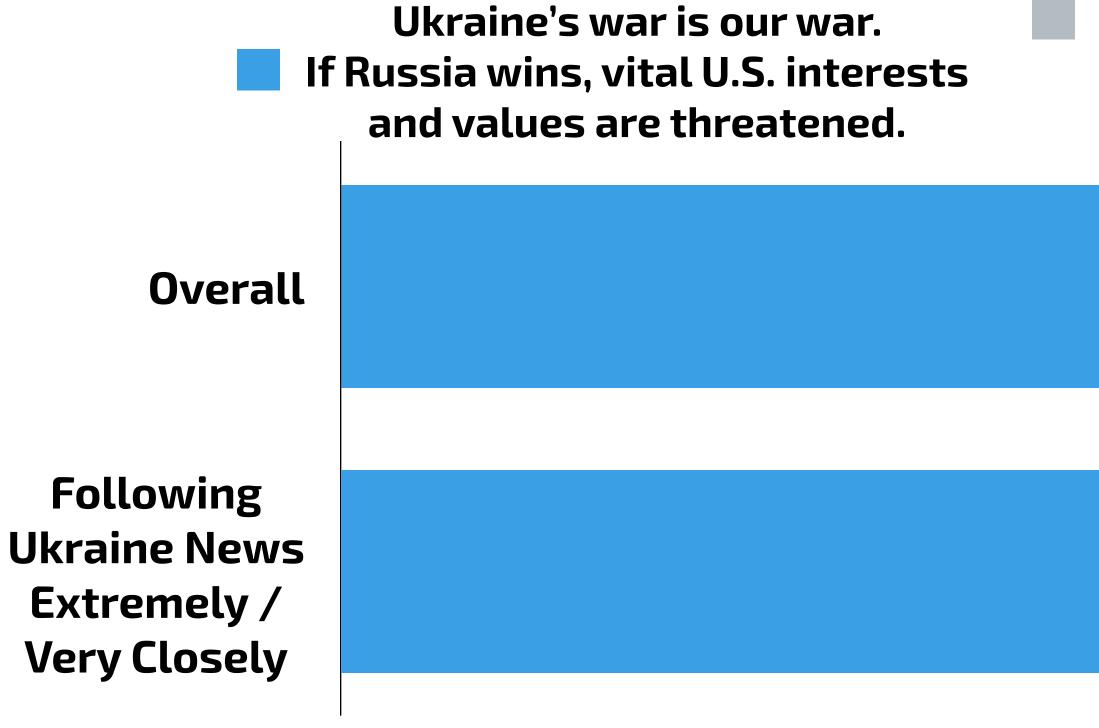






### Voters Closely Following Ukraine More Likely To Say "Ukraine's War Is Our War"

Q. Joe Biden has stated that the U.S. will not get involved militarily in Ukraine, a position shared by most other U.S. political leaders. Even if the U.S. does not get involved militarily, which of the following comes closest to your view, even if neither is exactly right?





### Unsure The war in Ukraine is a tragedy, but vital U.S. interests and values are not really at stake in this conflict. 14% 50% 37% 6% 61% 33%









# Meet the Likely Electorate

We know that on Election Day, those who turn out to vote won't necessarily look like the pool of all registered voters. Some voters are more likely to turn out than others, and polling should reflect that reality. But not everyone who shows up to vote on Election Day is a "likely voter," and often times, pollsters' methods of excluding "unlikely voters" can leave out those who are becoming newly activated.

That's why, in the months leading up to a national election, we at Echelon Insights switch not to a "likely voter" sample which arbitrarily excludes certain voters, but to our "Likely Electorate" (LE) frame, which accounts for voter turnout probability in how we weight our national survey.

Our Verified Voter Omnibus samples are matched to the L2 voter file to confirm registration status and incorporate data related to past voting history. The sample for this survey was weighted to characteristics of the 2022 "Likely Electorate" population, a frame which takes into account demographic and turnout characteristics of the 2022 electorate.



# Methodology

The April 2022 Echelon Insights Verified Voter Omnibus was fielded online from April 18-20, 2022 in English among a sample of N=1,001 voters in the Likely Electorate (LV) nationwide using non-probability sampling. The sample was drawn from the Lucid sample exchange and matched to the L2 voter file.

The sample was weighted to population benchmarks for registered voters and the 2022 Likely Electorate on gender, age, race/ethnicity, education, region, party, and 2020 presidential vote adjusted for 2022 turnout probability. All benchmarks for the 2022 Likely Electorate were adjusted for turnout estimates based on a probabilistic model of the likely 2022 midterm electorate derived from the L2 voter file. Estimates for gender, age, and party were derived from the L2 voter file. Estimates for the US Census Bureau's American Community Survey demographic data adjusted to match voter registration estimates from the November 2020 Current Population Survey Voting and Registration Supplement.

Data quality measures included the use of a trap question to check for attentiveness and measures to prevent and remove duplicate responses based on IP address and voter file matches.

Calculated the way it would be for a random sample and adjusted to incorporate the effect of weighting, the margin of sampling error is +/- 3.7 percentage points.





Beyond our own public releases, the Verified Voter Omnibus is a resource companies and organizations can use to answer mission-critical questions through add-on questions to the monthly survey. It's the perfect tool for tracking a few core questions over time or gathering that one bit of crucial public opinion data you need right now.

By adding on to the Verified Voter Omnibus, you'll receive:

- Hands-on assistance with drafting your questions
- Full topline and crosstabs with key political trends questions included
- A customized slide deck with your results

Contact <u>omnibus@echeloninsights.com</u> for more information.



### Your questions answered by real voters





# ECHELON INSIGHTS

